#### For Lease





## Cherry Hill Business Park

Cherry Hill, New Jersey

4,924 SF Available

Owned & Managed by:





Easy access to Route 70



Close to I-295 and NJ-TP



Close to major bridges to Center City Philadelphia

#### Property Profile



### **Building Specs**

Unit size 4,924 SF

Lighting Fluorescent Loading
1 drive-in door

Zoning IR


Warehouse area 4,789 SF

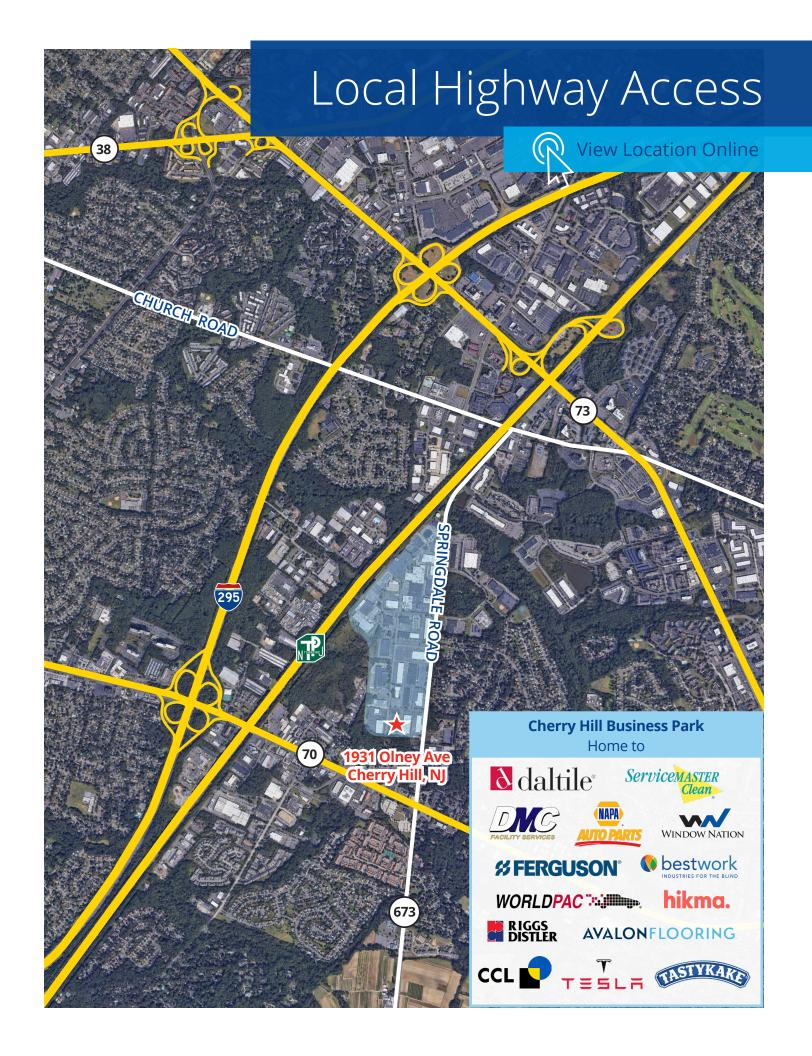
Column Spacing Clear span

Gas & Electric PSE&G Fire Suppression
Wet system

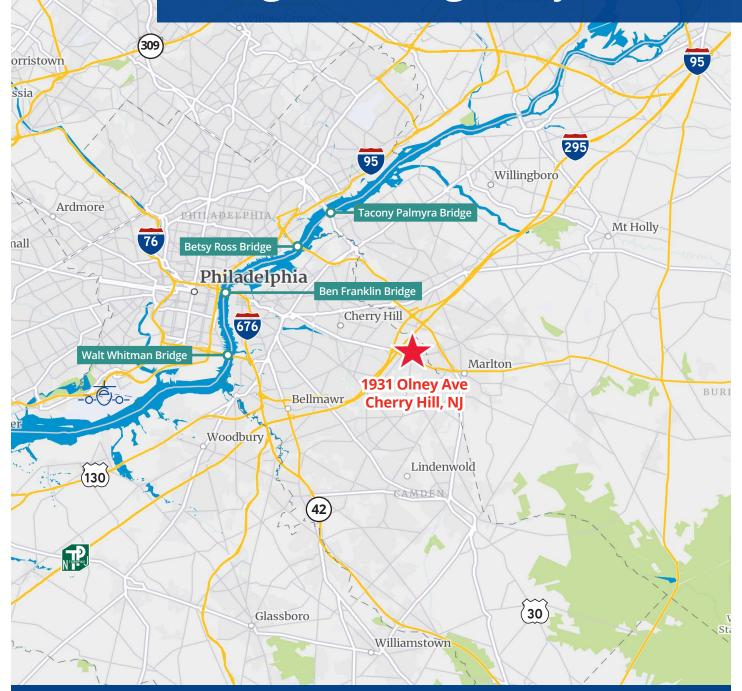
Office Area 135 SF Power 200 amp, 3-phase **hvac** Natural gas-fired heating units

### Floor Plan





## Regional Highway Access



#### **Drive Times**

Interstates	Bridges	Metropolitan Areas	Airports
I-295 4 minutes (2 miles)	Ben Franklin Bridge 17 minutes (9 miles)	Center City Philadelphia 25 minutes (12 miles)	PHL International Airport 27 minutes (20 miles)
<b>NJ Turnpike</b> 9 minutes (5 miles)	Walt Whitman Bridge 18 minutes (12 miles)		



# For More Information, Please Contact



Ian Richman
Senior Managing Director
+1 856 414 1257
ian.richman@colliers.com

1317 Route 73, Suite 109 Mount Laurel, NJ 08054 P: +1 856 234 9300



This document has been prepared by Colliers International for advertising and general information only. Colliers International makes no guarantees, representations or warranties of any kind, expressed or implied, regarding the information including, but not limited to, warranties of content, accuracy and reliability. Any interested party should undertake their own inquiries as to the accuracy of the information. Colliers International excludes unequivocally all inferred or implied terms, conditions and warranties arising out of this document and excludes all liability for loss and damages arising there from. This publication is the copyrighted property of Colliers International and/or its licensor(s). ©2021. All rights reserved.